

## **POST MATCH SUMMARY REPORT**





# Palmeiras O - O FC Porto

Group A - Match 4 15 June 2025 18:00 Kick Off MetLife Stadium

### **Match Summary - Teams**



#### STARTING

- 21 GK WEVERTON
- 4 DF Agustin GIAY
- 5 MF Anibal MORENO
- 7 MF FELIPE ANDERSON 9' 4 65'
- O A ME D' L LEGGE CON
- 8 MF Richard RIOS + 87'
- 9 FW VITOR ROQUE 🕨 77'
- 15 DF Gustavo GOMEZ 62'
- 2 18 FW MAURICIO 🕹 65'
- 22 DF Joaquin PIQUEREZ
- 26 DF MURILO
- A1 FW ESTEVAO 465'

#### SUBSTITUTES

- 14 GK MARCELO LOMBA
  - 2 DF MARCOS ROCHA
- 3 DF BRUNO FUCHS
- 6 DF VANDERLAN
- 2 10 FW PAULINHO 🛊 65'
- 2 12 DF MAYKE
- 13 DF MICAEL
- 17 FW Facundo TORRES
- 23 MF RAPHAEL VEIGA 👚 65'
- 30 MF LUCAS EVANGELISTA \*\* 87"
  31 FW LUIGHI
- 32 MF Emiliano MARTINEZ
- 39 FW THALYS
- 40 MF ALLAN 65"
- 42 FW Jose Manuel LOPEZ ↑ 77'





#### Distribution in the Final Third





#### STARTING

- CLAUDIO RAMOS GK 14
- Ivan MARCANO DF 5
- Samu AGHEHOWA FW 9
- Salliu AGHEHOWA FW 9
- **♣ 82'** FABIO VIEIRA MF 10 (
- **♣ 67'** Gabri VEIGA MF 17
- **♣ 82'** Alan VARELA MF 22 (
- ₹ 78′ JOAO MARIO DF 23
- MARTIM FERNANDES DF 52
- FRANCISCO MOURA DF 74
- **↓ 78'** RODRIGO MORA FW 86
  - ZE PEDRO DF 97

#### SUBSTITUTES

- DIOGO FERNANDES GK 51
  - OTAVIO DF 4
- ↑ 78' Stephen EUSTAQUIO MF 6
  - WILLIAM GOMES FW 7
    - ↑ 67' PEPE FW 11
    - Zaidu SANUSI DF 12
    - VASCO SOUSA MF 15
    - Danny NAMASO FW 19
    - ANDRE FRANCO MF 20
  - ANDRE FRANCO MF 20
  - 91' 178' Nehuen PEREZ DF 24
    - ↑ 82′ Tomas PEREZ MF 25
      - Deniz GUL FW 27
      - Angel ALARCON FW 47
      - ANDRE OLIVEIRA MF 68
      - GONCALO BORGES FW 70 (


## **Match Summary - Key Statistics**







#### **Possession**





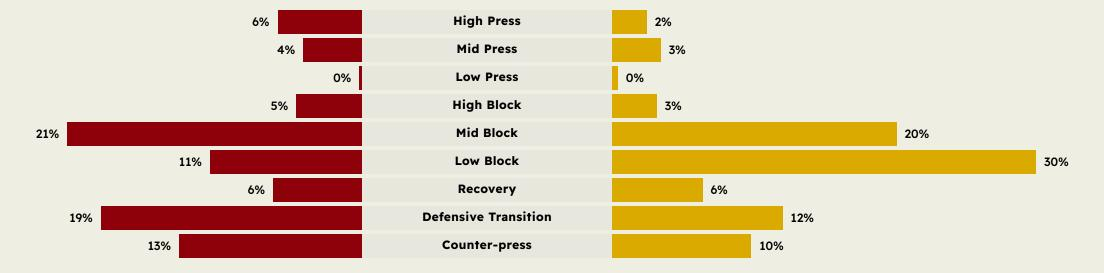
## **Phases of Play**



#### IN POSSESSION



#### **OUT OF POSSESSION**



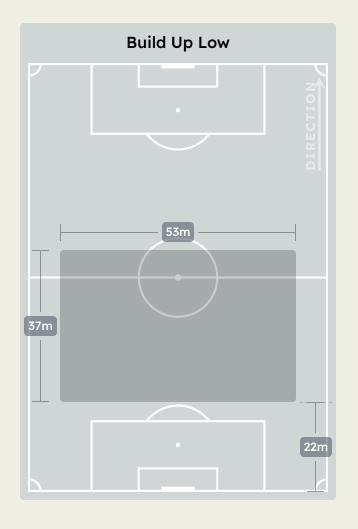


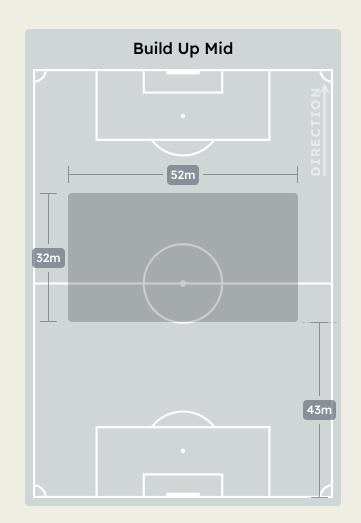
## IN POSSESSION

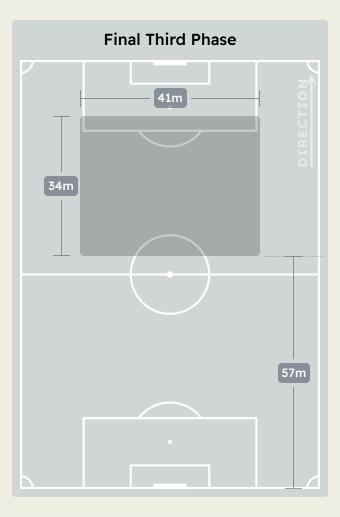


## In Possession Line Height & Team Length



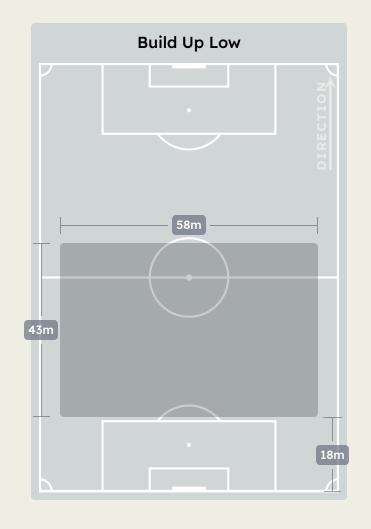


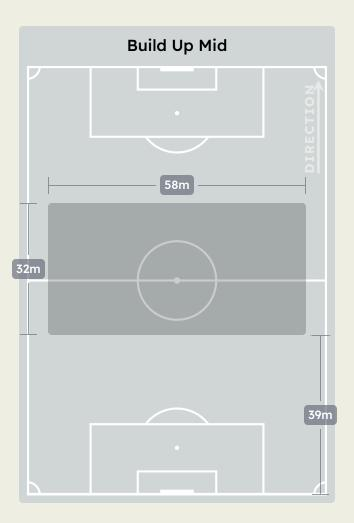


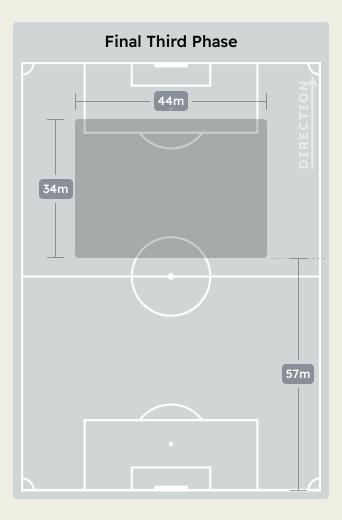


## In Possession Line Height & Team Length

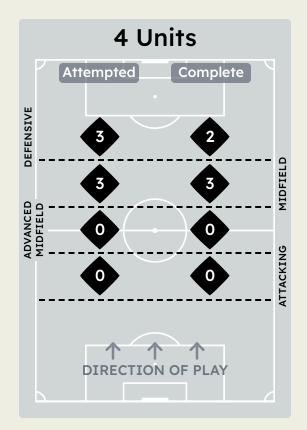












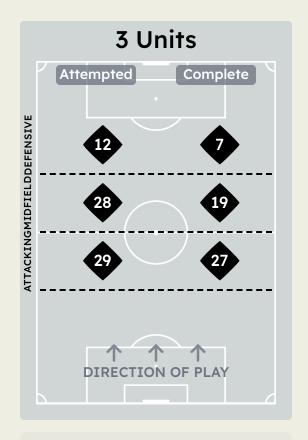
Attempted Line Breaks 6
Inside Shape 2
Outside Shape 4

Attempted Line Breaks
122

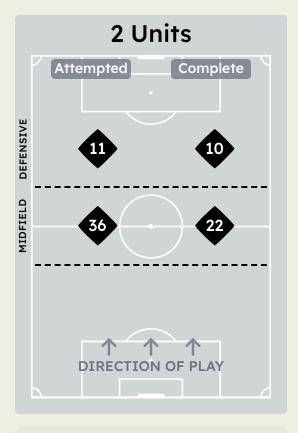












Attempted Line Breaks	47
Inside Shape	27
Outside Shape	20

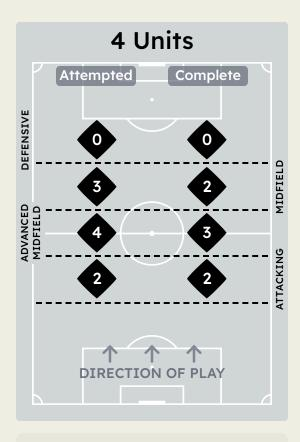


Attempted Line Breaks
110

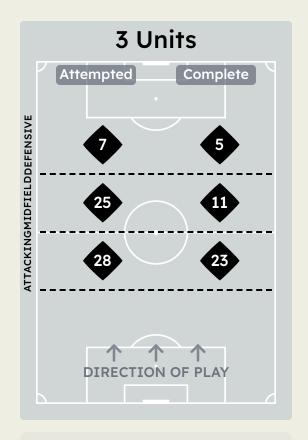




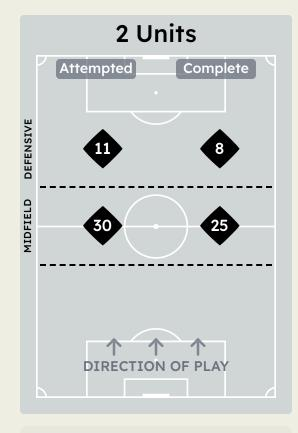




Attempted Line Breaks 9
Inside Shape 4
Outside Shape 5



Attempted Line Breaks 60
Inside Shape 36
Outside Shape 24



Attempted Line Breaks 41
Inside Shape 24
Outside Shape 17



						4 U	nits			3 Units		2 L	Inits		Direction		Di	stribution <sup>*</sup>	Туре
#	Player	Line Breaks Attempted	Line Breaks Completed	Line Break Completion %	Attacking Line	Attacking Midfield Line	Midfield Line	Defensive Line	Attacking Line	Midfield Line	Defensive Line	Midfield Line	Defensive Line	Through	Around	Over	Pass	Cross	Ball Progression
21	WEVERTON	8	2	25%			1		1	5	1					8	8		
4	Agustin GIAY	20	16	80%					9	1		8	2	4	11	5	20		
5	Anibal MORENO	7	6	86%						3	1	2	1		3	4	6		1
7	FELIPE ANDERSON	9	7	78%			1		2	2		3	1	2	4	3	7	1	1
8	Richard RIOS	7	6	86%					4	2		1		2	2	3	7		
9	VITOR ROQUE	1						1							1				1
15	Gustavo GOMEZ	6	3	50%					1	2	1	2			2	4	6		
18	MAURICIO	7	6	86%						4		2	1	4	3		6		1
22	Joaquin PIQUEREZ	12	10	83%			1	1	4	2	2	1	1	2	6	4	10	2	
26	MURILO	21	18	86%					8	4	1	8		3	15	3	18	1	2
41	ESTEVAO	7	5	71%				1		2	3	1		4	2	1	6		1
10	PAULINHO	6	6	100%							2	1	3	1	5		6		
23	RAPHAEL VEIGA	7	3	43%						1	1	4	1	3	1	3	7		
30	LUCAS EVANGELISTA																		
40	ALLAN	4	2	50%								3	1	1	2	1	3		1
42	Jose Manuel LOPEZ																		





						4 Uı	nits			3 Units		2 (	Inits		Direction		Di	stribution <sup>•</sup>	Гуре
#	Player	Line Breaks Attempted	Line Breaks Completed	Line Break Completion %	Attacking Line	Attacking Midfield Line	Midfield Line	Defensive Line	Attacking Line	Midfield Line	Defensive Line	Midfield Line	Defensive Line	Through	Around	Over	Pass	Cross	Ball Progression
14	CLAUDIO RAMOS	15	3	20%		1			5	6	1	2				15	15		
5	Ivan MARCANO	12	9	75%	1	1			4	3		3		1	7	4	12		
9	Samu AGHEHOWA	4	3	75%						2			2	2	2		2		2
10	FABIO VIEIRA	4	4	100%								2	2			4	2	2	
17	Gabri VEIGA	7	5	71%						2	1	1	3		6	1	6		1
22	Alan VARELA	10	9	90%					4	1	1	4		5	3	2	9	1	
23	JOAO MARIO	6	5	83%		1			2	1		2		2	2	2	6		
52	MARTIM FERNANDES	13	12	92%	1	1			6	1	1	3		3	9	1	13		
74	FRANCISCO MOURA	13	10	77%			1		1	5		4	2	2	4	7	12	1	
86	RODRIGO MORA	9	5	56%			1		1	3	1	3		3	4	2	5		4
97	ZE PEDRO	8	6	75%			1		5	1		1		3	1	4	8		
6	Stephen EUSTAQUIO	2	2	100%							1		1	1		1	2		
11	PEPE	6	5	83%							1	4	1	1	2	3	4	1	1
20	ANDRE FRANCO																		
24	Nehuen PEREZ	1	1	100%								1			1		1		
25	Tomas PEREZ																		

## **Passing Networks**



# Passes From $\downarrow$ to $\rightarrow$	WEVERTON	Agustin GIAY	Anibal MORENO	FELIPE ANDERSON	Richard RIOS	VITOR ROQUE	Gustavo GOMEZ	MAURICIO	Joaquin PIQUEREZ	MURILO	ESTEVAO	299067	PAULINHO	RAPHAEL VEIGA	LUCAS EVANGELISTA	ALLAN	Jose Manuel LOPEZ
21 WEVERTON		4	0	0	0	1	4	0	2	7	0	0	1	0	0	0	0
4 Agustin GIAY	6		2	8	3		7	2	1		4			2		5	
5 Anibal MORENO	1	5		0	2	1	4	2	9	6	3			2		1	1
7 FELIPE ANDERSON		4	2		3	0	3	3			4						
8 Richard RIOS	1	3	3	2		1	4	2		3	1			1		1	1
9 VITOR ROQUE		1	2				0	2			1						
15 Gustavo GOMEZ	1	15		5	2			0		10				1			
18 MAURICIO		1	3	1	2	3	1		3	2	3						
22 Joaquin PIQUEREZ	2		7	1		1	2	4		7	2		6	2	2		
26 MURILO	2		3		3	1	11	5	13		2		2				
41 ESTEVAO			1	4	2	2			2	2		0	0				
0 299067											0		0	0			
10 PAULINHO			2		1				3					6	0		
23 RAPHAEL VEIGA		3	1		1				2	1			4		0	2	
30 LUCAS EVANGELISTA		1	1													0	0
40 ALLAN		1	1						1					1	0		0
42 Jose Manuel LOPEZ	0	0	0	0	0	0	0	0	0	0	0	0	0	1	0	0	

Тор	5 Player to Player Pas	sers
Player	Passed To	% of Total Team Passes
Gustavo GOMEZ	Agustin GIAY	4.7%
MURILO	Joaquin PIQUEREZ	4%
MURILO	Gustavo GOMEZ	3.4%
Gustavo GOMEZ	MURILO	3.1%
Anibal MORENO	Joaquin PIQUEREZ	2.8%

## **Passing Networks**

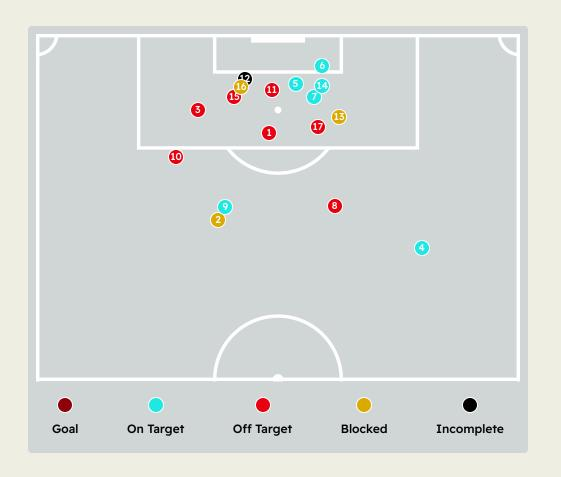


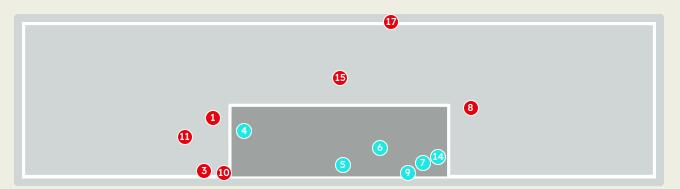


# Passes From $\downarrow$ to $\rightarrow$	CLAUDIO RAMOS	Ivan MARCANO	Samu AGHEHOWA	FABIO VIEIRA	Gabri VEIGA	Alan VARELA	JOAO MARIO	MARTIM FERNANDES	FRANCISCO MOURA	RODRIGO MORA	ZE PEDRO	Stephen EUSTAQUIO	PEPE	ANDRE FRANCO	Nehuen PEREZ	Tomas PEREZ
14 CLAUDIO RAMOS		9	2	0	0	2	1	3	0	0	8	0	0	0	0	0
5 Ivan MARCANO	6		2	2	2	4	1	1	8	1	10					
9 Samu AGHEHOWA				1	2	1	4			1						
10 FABIO VIEIRA		2	0		3	2	2	4	1	2	2					
17 Gabri VEIGA			2			2	3	1	2	3						
22 Alan VARELA	1	4		6	2		2	2	1	3	6					
23 JOAO MARIO	1		5	2		4		5		2	2					
52 MARTIM FERNANDES	3			4		2	14		0	1	6	1	1			
74 FRANCISCO MOURA			1		3	2		0		4	0					
86 RODRIGO MORA	1				2	1	1		1		0	0				
97 ZE PEDRO	10	10	2	2	1	3		12				1	1			
6 Stephen EUSTAQUIO		1						1	1				4	0		
11 PEPE			1						1	1		1		2	1	1
20 ANDRE FRANCO													3		0	
24 Nehuen PEREZ								1								0
25 Tomas PEREZ												1		1		

Top 5	Player to Player Passer	rs
layer	Passed To	% of Total Team Passes
MARTIM ERNANDES	JOAO MARIO	5.4%
E PEDRO	MARTIM FERNANDES	4.6%
an MARCANO	ZE PEDRO	3.8%
E PEDRO	CLAUDIO RAMOS	3.8%
E PEDRO	Ivan MARCANO	3.8%





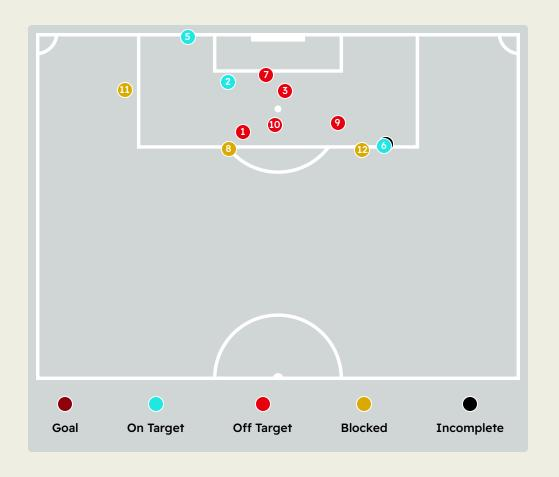


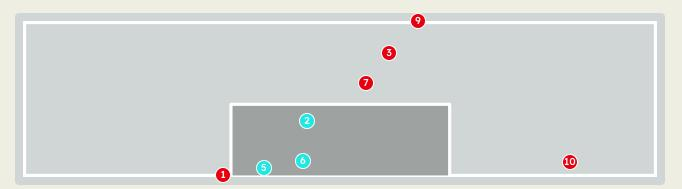
Key	Outcome	Shots
•	Goals	0
•	On Target	6
•	Off Target	7
•	Blocked	3
•	Incomplete	1



Time	Player	Outcome	Body Part	Delivery Type
4	41 ESTEVAO	Off Target	Left Foot	Pass
27	18 MAURICIO	Incomplete - Blocked	Left Foot	Pass
40	41 ESTEVAO	Deflected Off Target - Defensive Event	Left Foot	Ball Progression
45	41 ESTEVAO	On Target - Saved	Left Foot	Freekick
46	8 Richard RIOS	On Target - Saved	Right Foot	Cross
46	18 MAURICIO	On Target - Saved	Right Foot	Other
46	8 Richard RIOS	On Target - Goal Prevented	Right Foot	Other
48	22 Joaquin PIQUEREZ	Off Target	Left Foot	Freekick
46	5 Anibal MORENO	On Target - Saved	Right Foot	Loose Ball
77	10 PAULINHO	Off Target - Saved	Right Foot	Pass
78	42 Jose Manuel LOPEZ	Deflected Off Target - Defensive Event	Head	Cross
79	8 Richard RIOS	Incomplete - Player On Ball Error	Head	Corner
82	8 Richard RIOS	Incomplete - Blocked	Right Foot	Cross
83	26 MURILO	On Target - Saved	Head	Corner
88	42 Jose Manuel LOPEZ	Off Target	Head	Pass
91	30 LUCAS EVANGELISTA	Incomplete - Blocked	Head	Cross
92	23 RAPHAEL VEIGA	Off Target	Right Foot	Loose Ball







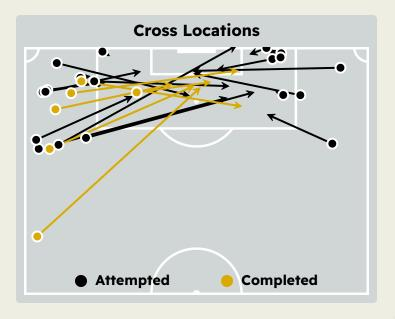
Key	Outcome	Shots
•	Goals	0
	On Target	3
•	Off Target	5
•	Blocked	3
•	Incomplete	1

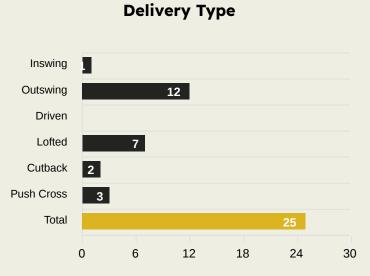


Time	Player	Outcome	Body Part	Delivery Type
13	86 RODRIGO MORA	Off Target	Right Foot	Pass
17	52 MARTIM FERNANDES	On Target - Saved	Head	Freekick
26	5 Ivan MARCANO	Off Target	Head	Freekick
29	86 RODRIGO MORA	Incomplete - Defensive Event	Left Foot	Loose Ball
31	9 Samu AGHEHOWA	On Target - Saved	Right Foot	Ball Progression
47	10 FABIO VIEIRA	On Target	Left Foot	Pass
52	97 ZE PEDRO	Off Target	Head	Corner
57	17 Gabri VEIGA	Incomplete - Blocked	Right Foot	Loose Ball
62	10 FABIO VIEIRA	Off Target	Left Foot	Cross
66	5 Ivan MARCANO	Off Target	Head	Freekick
69	22 Alan VARELA	Incomplete - Blocked	Right Foot	Freekick
85	20 ANDRE FRANCO	Incomplete - Blocked	Left Foot	Pass

## **Crosses (Open Play)**









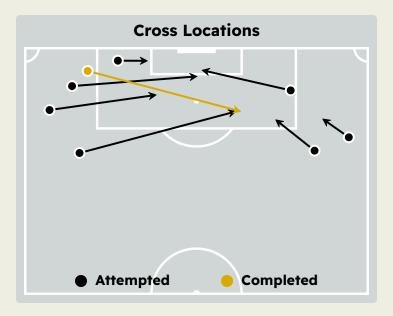



#	Player	Inswing	Outswing	Driven	Lofted	Cutback	Push Cross	Total Attempted
21	WEVERTON							
4	Agustin GIAY							
5	Anibal MORENO		1					1
7	FELIPE ANDERSON		1		2	1		4
8	Richard RIOS				1		1	2
9	VITOR ROQUE						1	1
15	Gustavo GOMEZ				2			2
18	MAURICIO							
22	Joaquin PIQUEREZ		8					8
26	MURILO				1			1
41	ESTEVAO		1			1		2
10	PAULINHO							
23	RAPHAEL VEIGA	1	1		1			3
30	LUCAS EVANGELISTA							
40	ALLAN						1	1
42	Jose Manuel LOPEZ							

## **Crosses (Open Play)**









Attempted 8	Completed  1				
Most Crosses Attempted					
2					
FRANCISCO MOURA  LEFT MIDFIELD					

#	Player	Inswing	Outswing	Driven	Lofted	Cutback	Push Cross	Total Attempted
14	CLAUDIO RAMOS							
5	Ivan MARCANO							
9	Samu AGHEHOWA							
10	FABIO VIEIRA							
17	Gabri VEIGA						2	2
22	Alan VARELA							
23	JOAO MARIO		2					2
52	MARTIM FERNANDES						1	1
74	FRANCISCO MOURA		2					2
86	RODRIGO MORA							
97	ZE PEDRO							
6	Stephen EUSTAQUIO							
11	PEPE	1						1
20	ANDRE FRANCO							
24	Nehuen PEREZ							
25	Tomas PEREZ							



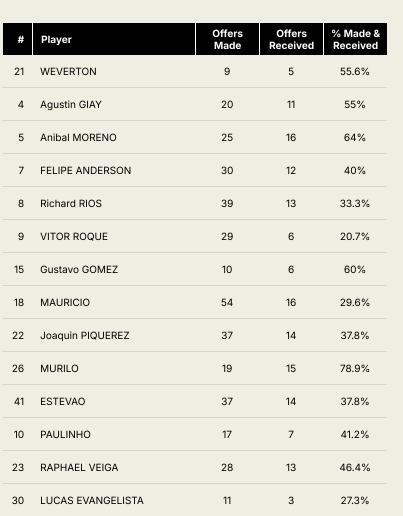
## Offering to Receive











14

16

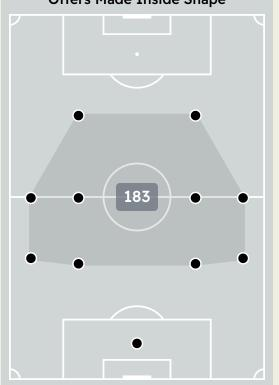
5

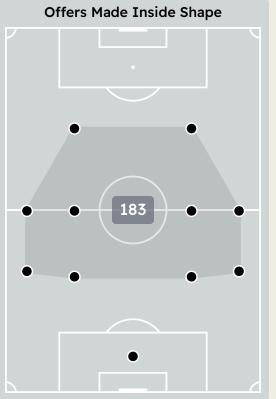
1

35.7%

6.2%



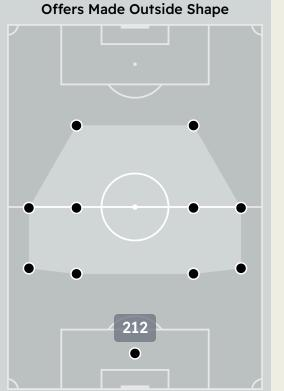






158

Offers Made in Middle Third



40

ALLAN

42 Jose Manuel LOPEZ

## Offering to Receive





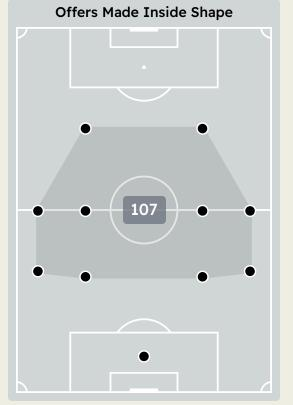


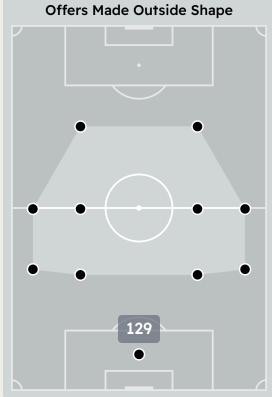












#	Player	Offers Made	Offers Received	% Made & Received
14	CLAUDIO RAMOS	21	9	42.9%
5	Ivan MARCANO	15	7	46.7%
9	Samu AGHEHOWA	30	10	33.3%
10	FABIO VIEIRA	20	9	45%
17	Gabri VEIGA	24	9	37.5%
22	Alan VARELA	9	2	22.2%
23	JOAO MARIO	28	16	57.1%
52	MARTIM FERNANDES	18	5	27.8%
74	FRANCISCO MOURA	25	7	28%
86	RODRIGO MORA	24	5	20.8%
97	ZE PEDRO	3	2	66.7%
6	Stephen EUSTAQUIO	1	1	100%
11	PEPE	12	8	66.7%
20	ANDRE FRANCO	5	1	20%
24	Nehuen PEREZ	0	0	0%
25	Tomas PEREZ	1	1	100%

58
Offers Made in Defensive Third

100

Offers Made in Middle Third

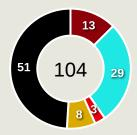
#### **Movement to Receive**



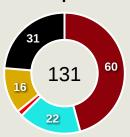
#### **Movement Types by Phase**



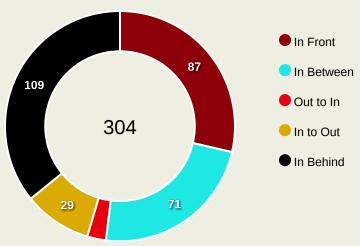
#### **Progression Phase**



#### **Build Up Phase**

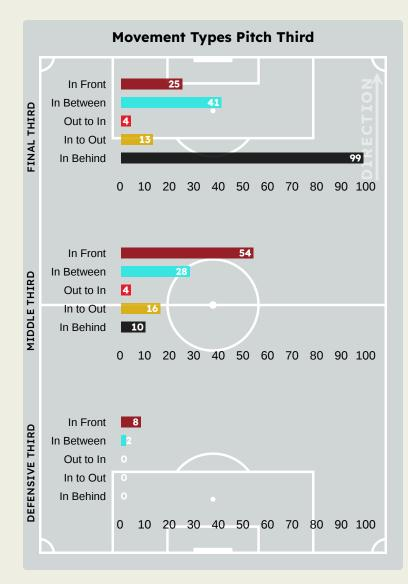






#### **Top Ranked Players**

Туре	Player	Movements
In Front	5 Anibal MORENO	18
In Between	8 Richard RIOS	14
Out to In	18 MAURICIO	2
In to Out	18 MAURICIO	13
In Behind	9 VITOR ROQUE	18



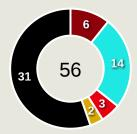
#### **Movement to Receive**



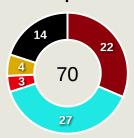
#### **Movement Types by Phase**



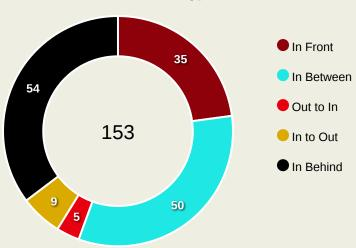
#### **Progression Phase**



#### **Build Up Phase**

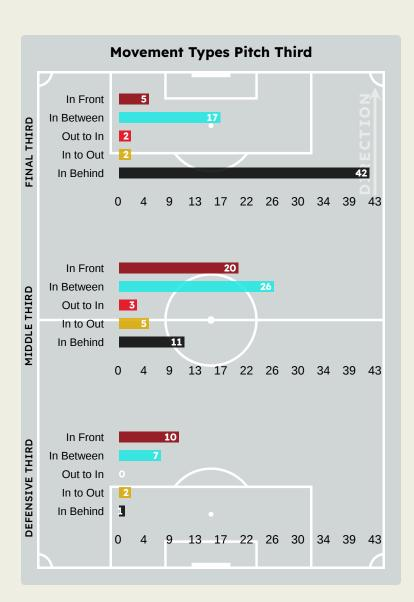


#### All Movement Types



#### **Top Ranked Players**

Туре	Player	Movements
In Front	23 JOAO MARIO	6
In Between	9 Samu AGHEHOWA	16
Out to In	10 FABIO VIEIRA	2
In to Out	10 FABIO VIEIRA	5
In Behind	9 Samu AGHEHOWA	9





## OUT OF POSSESSION



## **Defensive Actions**



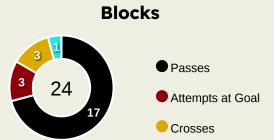


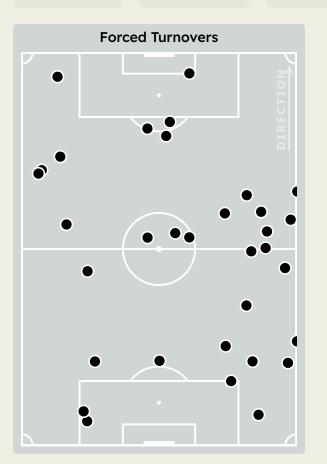


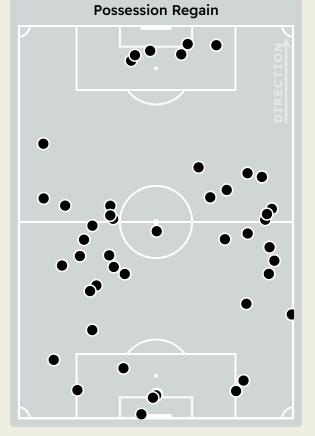




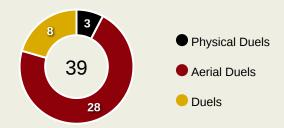








### **Possession Contests**





#	Player	Total Possession Regains
21	WEVERTON	4
4	Agustin GIAY	2
5	Anibal MORENO	7
7	FELIPE ANDERSON	1
8	Richard RIOS	2
9	VITOR ROQUE	
15	Gustavo GOMEZ	7
18	MAURICIO	2
22	Joaquin PIQUEREZ	3
26	MURILO	5
41	ESTEVAO	
10	PAULINHO	
23	RAPHAEL VEIGA	
30	LUCAS EVANGELISTA	1
40	ALLAN	1
42	Jose Manuel LOPEZ	1

## **Defensive Actions**





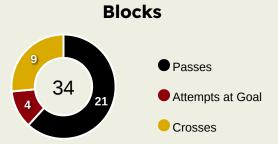




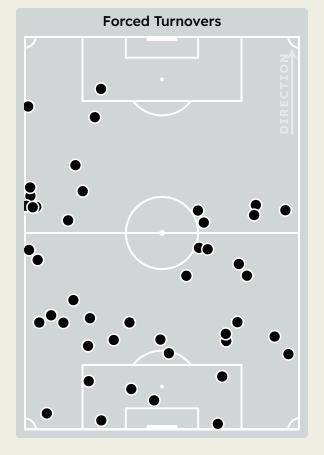


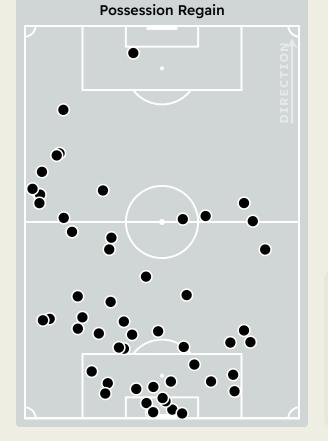


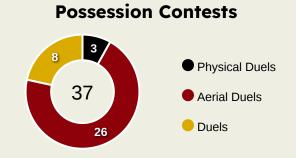










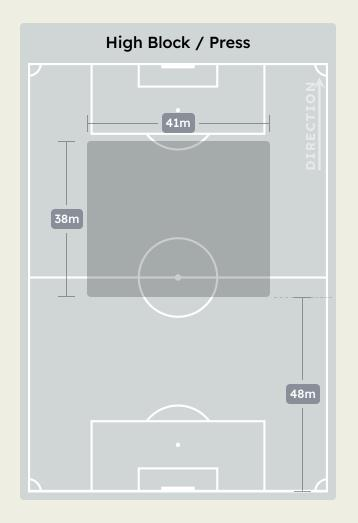


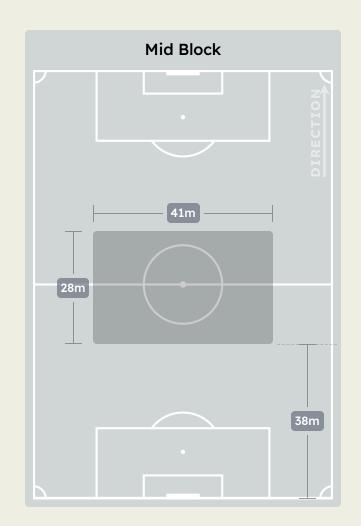


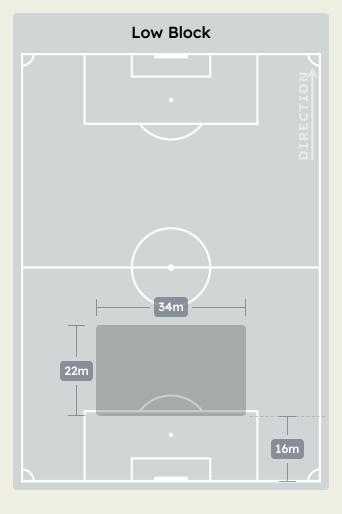
#	Player	Possession Regains
14	CLAUDIO RAMOS	6
5	Ivan MARCANO	7
9	Samu AGHEHOWA	1
10	FABIO VIEIRA	4
17	Gabri VEIGA	5
22	Alan VARELA	6
23	JOAO MARIO	2
52	MARTIM FERNANDES	4
74	FRANCISCO MOURA	5
86	RODRIGO MORA	1
97	ZE PEDRO	6
6	Stephen EUSTAQUIO	
11	PEPE	
20	ANDRE FRANCO	
24	Nehuen PEREZ	1
25	Tomas PEREZ	

## **Defensive Line Height & Team Length**



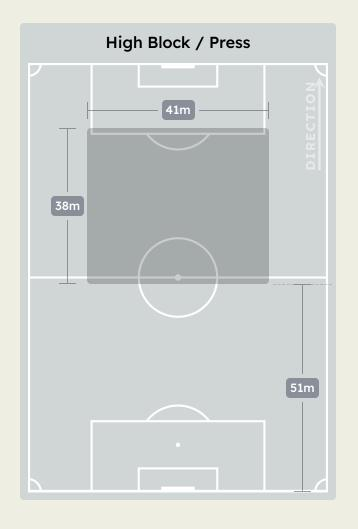


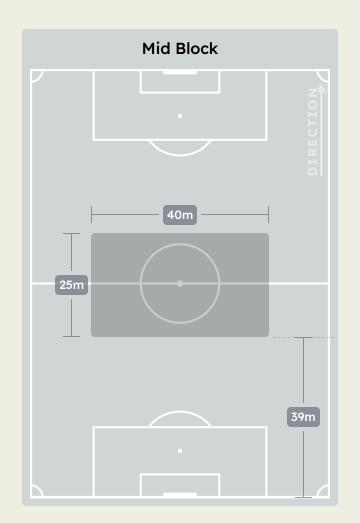


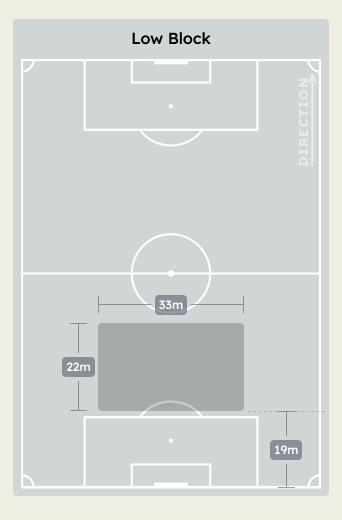


## **Defensive Line Height & Team Length**









#### **Defensive Pressure**











Most Direct Pressures

10

Gabri VEIGA
LEFT CENTRE MIDFIELD





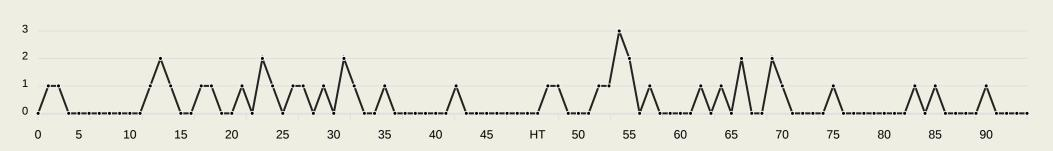
## GOALKEEPING



## **Goalkeeping Involvement**



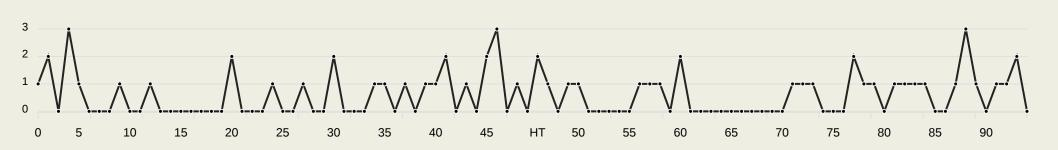
#### **Palmeiras GK Involvement Timeline**







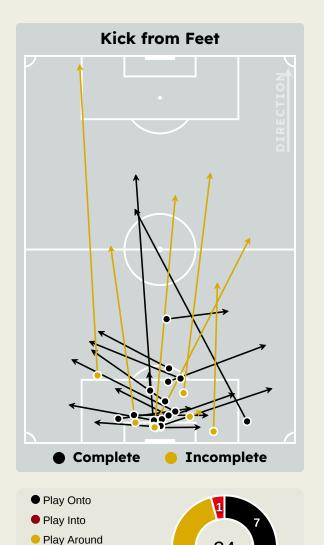
#### **FC Porto GK Involvement Timeline**





## **Goalkeeping Distribution**

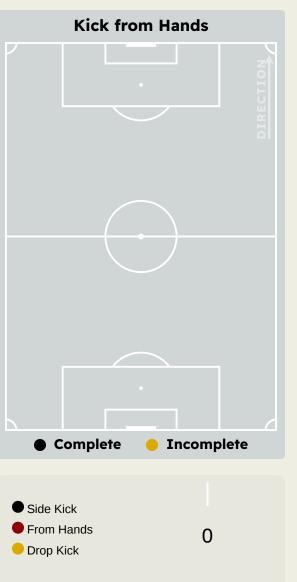


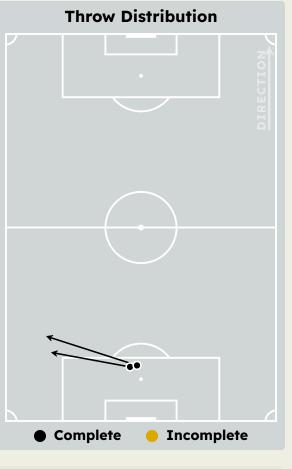


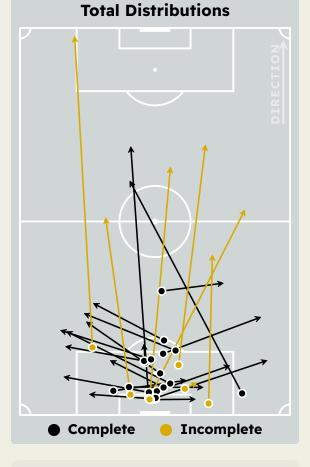
Play Through

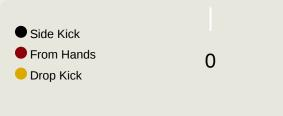
Play Beyond

Other







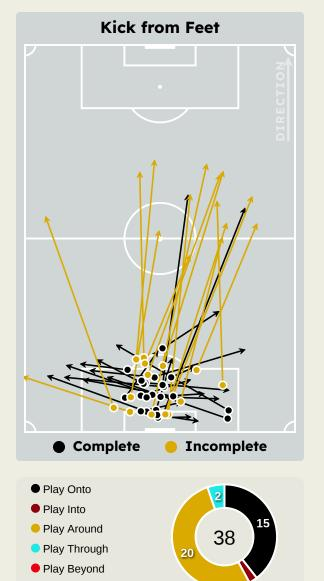




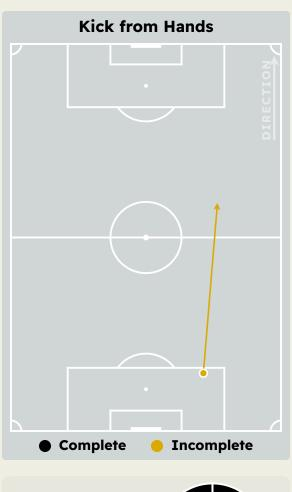


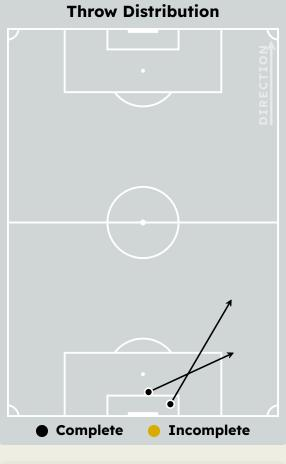
## **Goalkeeping Distribution**

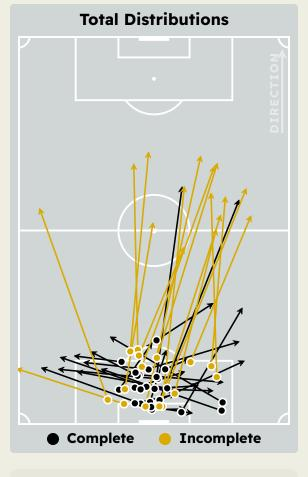




Other







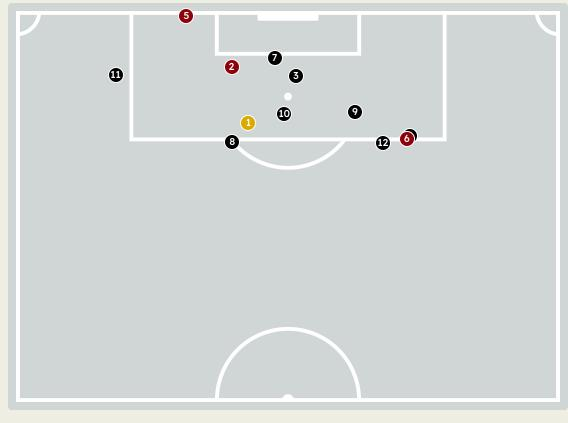




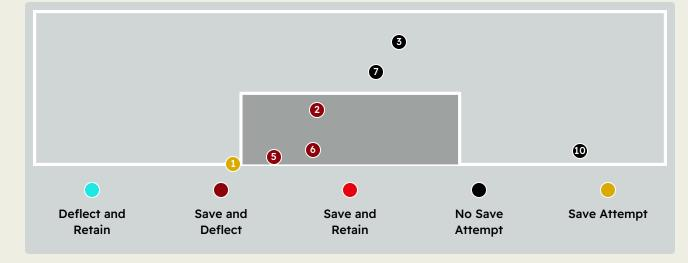


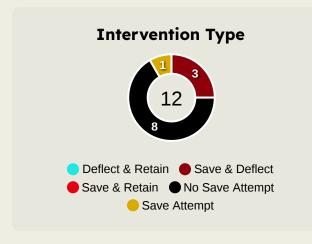
#### **Goal Prevention**

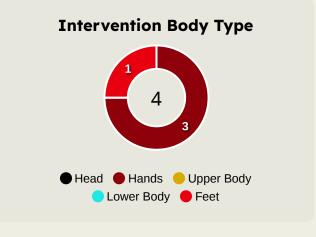










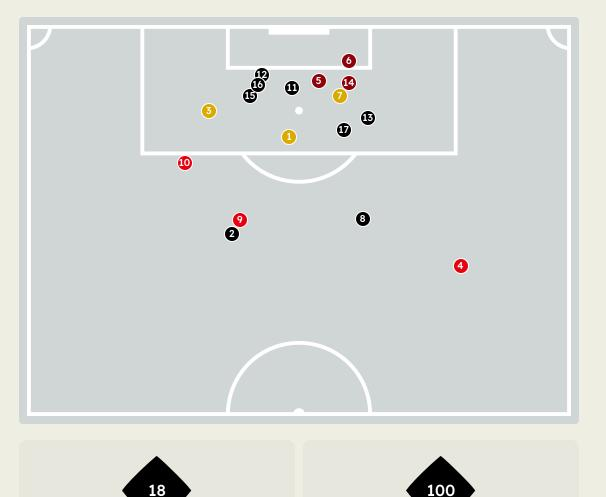


Total Attempts on Goal	Total Goal	Save &	Deflect &	Save &	Save	No Save
Faced	Interventions	Retain	Retain	Deflect	Attempt	Attempt
12	3	0	0	3	1	8

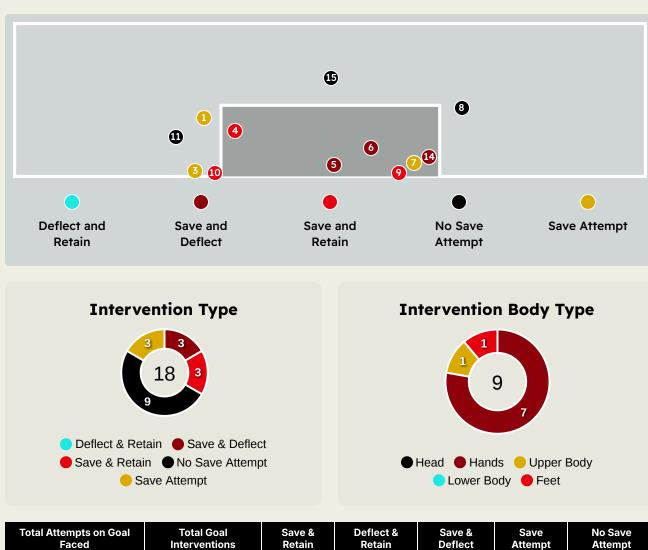
#### **Goal Prevention**

**Total Attempts on Goal Faced** 






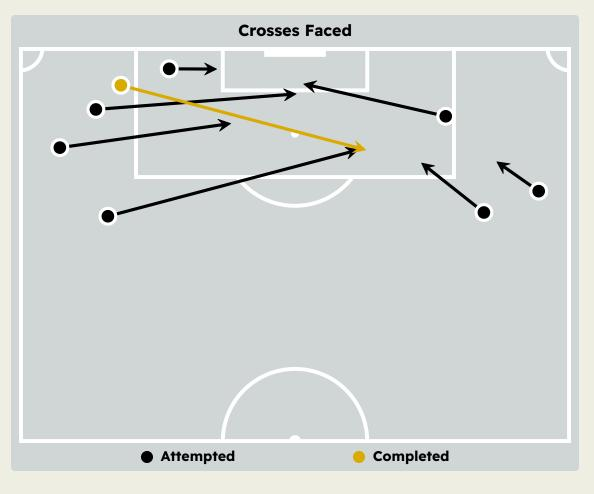
Save %



## **Aerial Control**





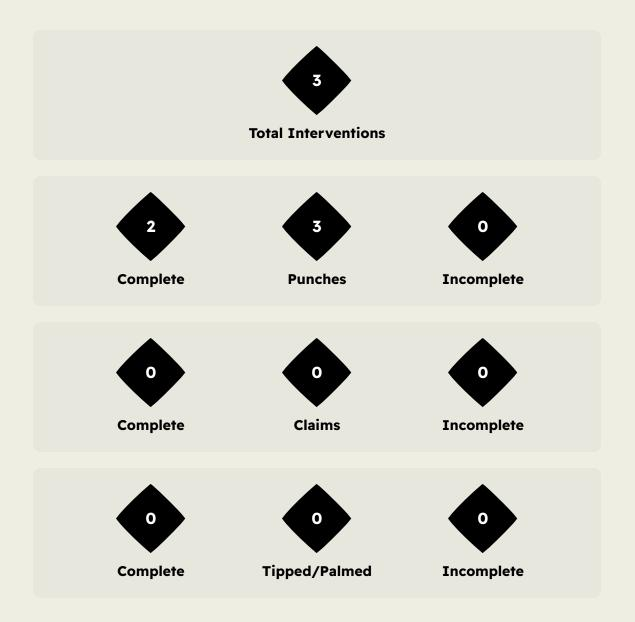


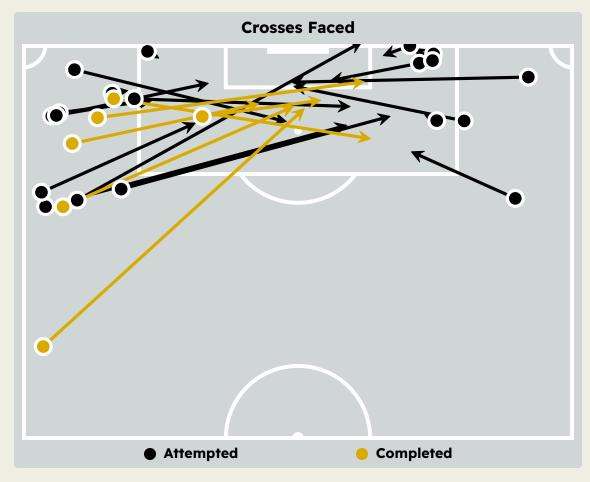
#### **Delivery Types Faced**

Total	In Swing	Out Swing	Driven	Lofted	Cutback	Push
15	1	9		2		3

#### **Aerial Control**







#### **Delivery Types Faced**

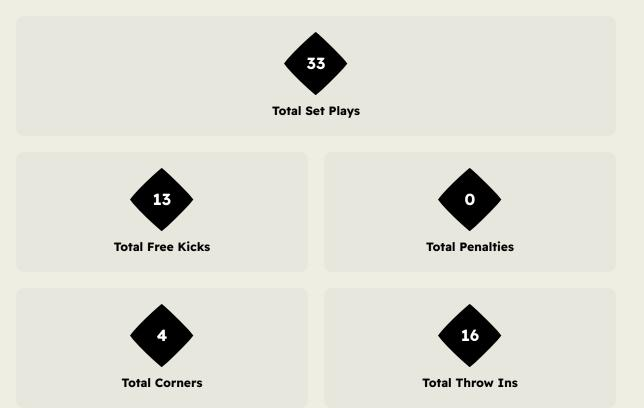
Total	In Swing	Out Swing	Driven	Lofted	Cutback	Push
30	5	13		7	2	3



# SET PLAYS



# **Set Plays**



Free Kicks	
Туре	Total
Direct	12
Direct (on target)	1
Direct (off target)	1
Indirect	1




Corne	rs		
Delivery Type	From Left Side	From Right Side	Total
Direct to Area	2	2	4
Short			
Edge of Penalty Area			

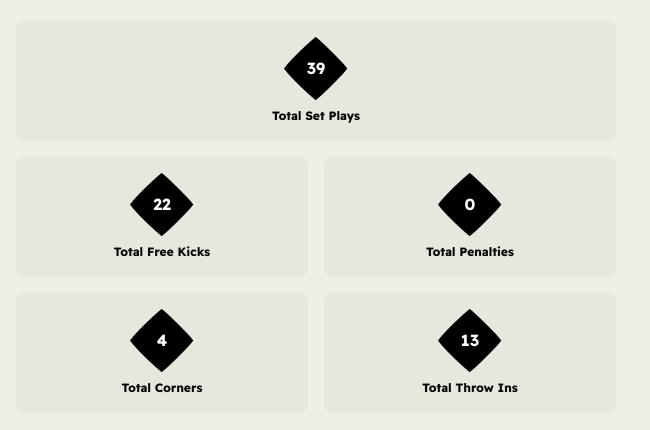
Corn	ers
Delivery Style	Total
Inswing	3
Outswing	1
Driven	
Lofted	

Driven

Lofted

# **Set Plays**





Delivery Type	From Left Side	From Right Side	Total
Direct to Area	3	1	4
Short			
Edge of Penalty Area			
C	Corners		
Delivery Style			Total
Inswing			
Outswing			3

1

Free Kicks										
Туре	Total									
Direct	20									
Direct (on target)										
Direct (off target)										
Indirect	2									



# INDIVIDUAL DATA IN POSSESSION



#### **In Possession - Distributions**



#	Player	Passes Attempted	Passes Completed	Pass Completion %	Switches of Play	Crosses Attempted	Crosses Completed	Line Breaks Attempted	Line Breaks Completed	Line Break Completion %	Ball Progressions	Take Ons	Step Ins	Attempts at Goal	Goals
21	WEVERTON	26	19	73%	0	0	0	8	2	25%	0	0	0	0	0
4	Agustin GIAY	58	48	83%				20	16	80%	2		2		
5	Anibal MORENO	41	37	90%	2	1		7	6	86%	1		1	1	
7	FELIPE ANDERSON	24	21	88%	1	6		9	7	78%	1		1		
8	Richard RIOS	30	24	80%	1	2		7	6	86%	2	2		4	
9	VITOR ROQUE	10	6	60%		1	1	1			1	1			
15	Gustavo GOMEZ	39	34	87%		2		6	3	50%					
18	MAURICIO	28	20	71%	1			7	6	86%	1	1		2	
22	Joaquin PIQUEREZ	46	42	91%		8	4	12	10	83%	1	1		1	
26	MURILO	47	42	89%		1		21	18	86%	4		4	1	
41	ESTEVAO	17	13	76%		2		7	5	71%	2	2		3	
10	PAULINHO	14	12	86%				6	6	100%	1	1		1	
23	RAPHAEL VEIGA	18	14	78%		6	3	7	3	43%				1	
30	LUCAS EVANGELISTA	3	3	100%										1	
40	ALLAN	6	4	67%		1		4	2	50%	1		1		
42	Jose Manuel LOPEZ	2	1	50%							1	1		2	

# In Possession - Offers & Receptions



				Offer move	ement types			
# Player	Total Offers	In Front	In Between	Out to In	In to Out	In Behind	No Movement	Offers Received
21 WEVERTON	9						9	5
4 Agustin GIAY	20	9					11	11
5 Anibal MORENO	25	18	2		2		3	16
7 FELIPE ANDERSON	30	6	4	1	1	12	6	12
8 Richard RIOS	39	17	14		3	4	1	13
9 VITOR ROQUE	29		8	1	1	18	1	6
15 Gustavo GOMEZ	10					3	7	6
18 MAURICIO	54	6	13	2	13	8	12	16
22 Joaquin PIQUEREZ	37	8	2	1		16	10	14
26 MURILO	19	5					14	15
41 ESTEVAO	37	5	6	1	5	16	4	14
10 PAULINHO	17		4			9	4	7
23 RAPHAEL VEIGA	28	7	10	2	3	3	3	13
30 LUCAS EVANGELISTA	11	4	2			4	1	3
40 ALLAN	14	2				7	5	5
42 Jose Manuel LOPEZ	16		6		1	9		1

#### **In Possession - Distributions**





#	Player	Passes Attempted	Passes Completed	Pass Completion %	Switches of Play	Crosses Attempted	Crosses Completed	Line Breaks Attempted	Line Breaks Completed	Line Break Completion %	Ball Progressions	Take Ons	Step Ins	Attempts at Goal	Goals
14	CLAUDIO RAMOS	41	25	61%	0	0	0	15	3	20%	0	0	0	0	0
5	Ivan MARCANO	41	37	90%	1			12	9	75%	1	1		2	
9	Samu AGHEHOWA	12	9	75%				4	3	75%	4	4		1	
10	FABIO VIEIRA	21	18	86%	2	5	3	4	4	100%				2	
17	Gabri VEIGA	20	14	70%		2		7	5	71%	2	2		1	
22	Alan VARELA	34	28	82%		2	2	10	9	90%				1	
23	JOAO MARIO	23	21	91%		2		6	5	83%	2	1	1		
52	MARTIM FERNANDES	39	34	87%		1		13	12	92%				1	
74	FRANCISCO MOURA	26	17	65%		2	1	13	10	77%	1		1		
86	RODRIGO MORA	13	6	46%	1			9	5	56%	8	4	4	2	
97	ZE PEDRO	45	42	93%				8	6	75%				1	
6	Stephen EUSTAQUIO	7	7	100%				2	2	100%					
11	PEPE	9	8	89%		1		6	5	83%	1		1		
20	ANDRE FRANCO	3	3	100%							1		1	1	
24	Nehuen PEREZ	1	1	100%				1	1	100%					
25	Tomas PEREZ	2	2	100%											

# In Possession - Offers & Receptions



			Offer movement types										
# Player	Total Offers	In Front	In Between	Out to In	In to Out	In Behind	No Movement	Offers Received					
14 CLAUDIO RAMOS	21						21	9					
5 Ivan MARCANO	15	3					12	7					
9 Samu AGHEHOWA	30	2	16	1		9	2	10					
10 FABIO VIEIRA	20	3		2	5	4	6	9					
17 Gabri VEIGA	24	3	5		2	9	5	9					
22 Alan VARELA	9	2	5				2	2					
23 JOAO MARIO	28	6				8	14	16					
52 MARTIM FERNANDES	18	5	3			4	6	5					
74 FRANCISCO MOURA	25	5	1		1	9	9	7					
86 RODRIGO MORA	24	2	14		1	6	1	5					
97 ZE PEDRO	3						3	2					
6 Stephen EUSTAQUIO	1	1						1					
11 PEPE	12	3	5	1		2	1	8					
20 ANDRE FRANCO	5		1	1		2	1	1					
24 Nehuen PEREZ													
25 Tomas PEREZ	1					1		1					



# INDIVIDUAL DATA OUT OF POSSESSION



### **Out of Possession**



#	Player	Tackles Made / Won	Blocks	Interceptions	Pressing Direct	Pressing Indirect	Duels Won - Aerial	Duels Won - Physical	Possession Contests won	Clearances	Loose Ball Receptions	Pushing On	Pushing On into Pressing	Possession Regains	Possession Interrupted
21	WEVERTON	0 / 0	0	0	0	0	0	0	0	0	3	0	0	4	0
4	Agustin GIAY	2/0	2	1	6	5				1	10	16		2	3
5	Anibal MORENO	3 / 1	5	1	6	19			1	4	12	26	10	7	4
7	FELIPE ANDERSON	3 / 1	1		2	4	2		2	3	5	3	3	1	2
8	Richard RIOS	3/0	3	1	10	13				2	6	32	8	2	2
9	VITOR ROQUE	1/0			3	27					4	21	14		
15	Gustavo GOMEZ	3 / 0	4		5	3	2	1	3	11	5	10	2	7	9
18	MAURICIO		3		1	16					7	10	6	2	
22	Joaquin PIQUEREZ	2/0	2		4	23	2		3	1	6	12	10	3	2
26	MURILO	1/0	1	1	2	4	4	1	5	1	5	9	2	5	2
41	ESTEVAO	1/0	2		3	21					3	14	13		1
10	PAULINHO		1		1	2						2	2		
23	RAPHAEL VEIGA					3					3	2			
30	LUCAS EVANGELISTA				1	2	2		2	1				1	
40	ALLAN	1/1			1	4	1		1	1				1	1
42	Jose Manuel LOPEZ	1/1					3		3					1	

### **Out of Possession**





#	Player	Tackles Made / Won	Blocks	Interceptions	Pressing Direct	Pressing Indirect	Duels Won - Aerial	Duels Won - Physical	Possession Contests won	Clearances	Loose Ball Receptions	Pushing On	Pushing On into Pressing	Possession Regains	Possession Interrupted
14	CLAUDIO RAMOS	0 / 0	0	0	0	0	0	0	0	0	5	0	0	6	0
5	Ivan MARCANO	1/1	5	1	2	3	5		5	7	7	8	1	7	6
9	Samu AGHEHOWA		3		2	14		1	1		2	20	8	1	2
10	FABIO VIEIRA	2 / 0	3		4	16	1		1	2	2	6	5	4	1
17	Gabri VEIGA	5 / 1	6	1	10	20			1	1	5	18	10	5	5
22	Alan VARELA	3 / 1	3	3	3	8	1		1	1	6	7	4	6	2
23	JOAO MARIO	1/0	1	1	2	22			1		2	18	16	2	1
52	MARTIM FERNANDES	3 / 1	6		4	5	1		1	6	4	8	4	4	8
74	FRANCISCO MOURA	2 / 1	3		4	21	2		2	9	4	36	13	5	6
86	RODRIGO MORA	1/1	1		1	19					4	5	4	1	1
97	ZE PEDRO	2 / 0	1	4	4	4				6	2	11		6	5
6	Stephen EUSTAQUIO		2			7			2	2	1	2			4
11	PEPE	2 / 0			3	11			1			14	9		
20	ANDRE FRANCO				1	5			1		1				
24	Nehuen PEREZ	1/0	2			2				4		1		1	4
25	Tomas PEREZ					1					1				



# INDIVIDUAL DATA PHYSICAL



# **Physical Data**



#	Player	Total Distance (m)	Zone 1: 0-7 km/h (m)	Zone 2: 7-15 km/h (m)	Zone 3: 15-20 km/h (m)	Zone 4: 20-25 km/h (m)	Zone 5: 25+ km/h (m)	High Speed Runs (Zone 4)	Sprints (Zone 5)	Top Speed (km/h)
21	WEVERTON	5416.2	4205.4	1106.3	75.2	29.3		7.0	3.0	23.9
4	Agustin GIAY	9809.1	3477.3	4272.5	1361.6	507.0	190.8	108.0	41.0	30.9
5	Anibal MORENO	10456.4	3769.3	4546.8	1545.3	410.1	184.9	137.0	39.0	31.5
7	FELIPE ANDERSON	7153.2	2482.9	2868.3	1133.8	438.8	229.5	98.0	40.0	31.5
8	Richard RIOS	9497.5	3444.5	3065.1	1785.8	882.2	319.9	143.0	67.0	30.8
9	VITOR ROQUE	8086.5	3268.2	3019.7	966.3	524.3	308.0	81.0	50.0	33.7
15	Gustavo GOMEZ	8972.7	4154.6	3300.9	1029.9	398.5	88.7	94.0	31.0	29.4
18	MAURICIO	7512.0	2591.4	2892.1	1335.0	532.3	161.1	128.0	44.0	30.6
22	Joaquin PIQUEREZ	10014.0	4086.8	3282.9	1499.1	806.2	339.1	129.0	61.0	32.4
26	MURILO	8506.5	3487.0	3389.7	1075.5	437.3	117.0	99.0	36.0	30.0
41	ESTEVAO	6938.5	2599.7	2654.0	1075.0	440.3	169.5	92.0	36.0	30.9
10	PAULINHO	3180.4	1172.1	1061.6	496.5	320.1	130.1	38.0	26.0	30.2
23	RAPHAEL VEIGA	3438.7	1159.5	1265.8	680.1	282.0	51.3	63.0	24.0	31.4
30	LUCAS EVANGELISTA	1001.1	265.9	466.2	169.3	86.1	13.5	16.0	9.0	26.9
40	ALLAN	3174.0	1221.4	1013.3	584.7	263.4	91.2	51.0	23.0	31.6
42	Jose Manuel LOPEZ	1733.1	633.7	702.2	249.6	114.1	33.5	23.0	10.0	29.4

# **Physical Data**





#	Player	Total Distance (m)	Zone 1: 0-7 km/h (m)	Zone 2: 7-15 km/h (m)	Zone 3: 15-20 km/h (m)	Zone 4: 20-25 km/h (m)	Zone 5: 25+ km/h (m)	High Speed Runs (Zone 4)	Sprints (Zone 5)	Top Speed (km/h)
14	CLAUDIO RAMOS	4647.8	3655.6	843.8	95.7	49.0	3.7	7.0	4.0	25.5
5	Ivan MARCANO	9824.0	3792.3	4002.0	1464.1	415.5	150.2	138.0	36.0	31.8
9	Samu AGHEHOWA	9720.8	4445.3	3755.7	773.7	437.6	308.5	69.0	45.0	33.8
10	FABIO VIEIRA	8630.4	3557.6	3293.3	1147.0	543.0	89.5	102.0	41.0	31.2
17	Gabri VEIGA	7178.7	2787.4	2814.4	997.2	471.1	108.6	78.0	38.0	32.7
22	Alan VARELA	9405.6	2962.5	4005.6	1726.0	569.0	142.5	157.0	42.0	29.7
23	JOAO MARIO	8400.1	3095.9	3252.4	1180.9	722.0	148.8	114.0	60.0	33.4
52	MARTIM FERNANDES	9809.9	3523.4	4152.7	1319.1	542.5	272.2	117.0	49.0	32.7
74	FRANCISCO MOURA	10466.9	3566.9	3956.2	1460.8	1018.7	464.2	141.0	73.0	33.6
86	RODRIGO MORA	8422.4	2954.9	3705.7	1079.6	535.8	146.3	92.0	44.0	30.3
97	ZE PEDRO	9028.3	3327.6	3933.7	1151.1	423.3	192.6	100.0	42.0	33.4
6	Stephen EUSTAQUIO	2017.0	663.7	838.6	341.2	129.0	44.4	34.0	9.0	27.7
11	PEPE	3131.5	998.3	1266.3	549.8	246.7	70.4	49.0	22.0	30.0
20	ANDRE FRANCO	1797.7	440.8	796.2	319.3	209.2	32.3	25.0	15.0	29.4
24	Nehuen PEREZ	1823.0	762.9	636.8	260.1	97.3	66.0	24.0	11.0	30.1
25	Tomas PEREZ	1720.8	407.3	912.7	304.0	51.8	44.9	27.0	5.0	29.2

